### Vietnam Journal of Agricultural Sciences

### Additive and Dominance Effects of *MC4R* and *PIT1* Polymorphisms on Production and Carcass Traits in Duroc Pigs

# Ha Xuan Bo<sup>1\*</sup>, Nguyen Van Hung<sup>2</sup>, Tran Xuan Manh<sup>2</sup>, Nguyen Thi Vinh<sup>1</sup> & Do Duc Luc<sup>1</sup>

<sup>1</sup>Faculty of Animal Science, Vietnam National University of Agriculture, Hanoi 131000, Vietnam

<sup>2</sup>Dabaco Nucleus Breeding Pig Company, Bac Ninh 220000, Vietnam

#### Abstract

This study aimed to estimate the allelic and genotypic frequencies of single nucleotide polymorphisms (SNPs) of MC4R (melanocortin-4receptor gene) and PIT1 (pituitary specific transcription factor-1) genes, and their additive dominance genetic effects on production and carcass traits in Duroc pigs. A total of 2170 tail tissue samples (1728 gilts and 442 male pigs) were collected from Dabaco Nucleus Breeding Pig Company, Bac Ninh province, Vietnam from January 2017 to June 2020. Polymorphisms in the MC4R and PIT1 genes were detected using the PCR-RFLP method. For MC4R, the frequencies of alleles A and G were 0.430 and 0.570, respectively. For PIT1, the frequencies of alleles A and B were 0.460 and 0.540, respectively. The genotype frequency distribution of the MC4R gene was in Hardy-Weinberg equilibrium (P = 0.375), but the genotype frequency distribution of PIT1 (P <0.001) was not. The MC4R and PIT1 polymorphisms were significantly associated with final body weight and average daily gain (P < 0.001). Significant additive effects were also found (P < 0.05) for the two traits. The selection of individuals with the MC4R genotype AA and PIT1 genotype AA could improve final body weight and average daily gain in Duroc pigs.

#### Keywords

MC4R, PIT1, polymorphisms, additive effect, Duroc pigs

#### Introduction

Genetic variation in quantitative or complex traits can be partitioned into many components due to the additive, dominance, and interaction effects of genes. The additive and dominant effects contribute significantly to genetic variability in pig productivity traits, with the additive genetic variance contributing from 8.8 to 43.6%, and the dominant genetic variance contributing from 2.2 to

Received: April 13, 2022 Accepted: November 15, 2022

Correspondence to hxbo@vnua.edu.vn

10.3% of the phenotypic variance (Culbertson *et al.*, 1998).

The rapid improvement in breeding pig productivity is due to a new breed selection method based on marker-assisted selection (MAS). The cell transmembrane protein receptor encoded by the MC4R (melanocortin-4-receptor) gene plays an important role in controlling food intake, body weight, and maintaining intracellular energy stability. Pigs with allele A of the MC4R gene have been shown to have a higher body weight gain than other individuals carrying allele G (Kim et al., 2000; Houston et al., 2004; Piórkowska et al., 2010; Dvořáková et al., 2011; Muñoz et al., 2011; Davoli et al., 2012; Tempfli et al., 2015; Thuy et al., 2019). Growth, carcass performance, and meat quality are influenced by the PIT1 (pituitary specific transcription factor-1) gene. Pigs carrying either the AB or BB genotype have been shown to have higher carcass weights than those carrying the genotype AA (Yu et al., 1995; Brunsch et al., 2002; Franco et al., 2005a; 2005b; Piórkowska et al., 2013; Kim et al., 2014).

In Vietnam, previous studies have been conducted to analyze *MC4R* and *PIT1* gene polymorphisms and their association with some traits of pigs. Bo *et al.* (2019a; 2019b) studied the effects of *MC4R* and *PIT1* polymorphisms on the semen quality of Duroc pigs. The effects of *MC4R* on the weight gain of Duroc pigs was confirmed in the study of Thuy *et al.* (2019), while the polymorphisms of the *MC4R* gene in wild boars were presented by Noi *et al.* (2010). Dung *et al.* (2014) worked on *PIT1* gene polymorphisms but did not mention the breed.

The objective of this study was to investigate the association of *MC4R* and *PIT1* genotypes and their additive genetic effects on the growth traits of Duroc pigs.

#### **Materials and Methods**

The experiment was carried out at the Dabaco Nucleus Breeding Pigs Company, Bac Ninh province, Vietnam from January 2017 to June 2020. In the beginning, 2170 Duroc pigs (1728 gilts and 442 male pigs) at the average age of 76.89  $\pm$  14.02 ( $\pm$  sd) days were used. The pigs

were fed *ad libitum* to the end of the growing stage ( $153.88 \pm 10.60$  days).

The body weight at the beginning (IBW) and the end of the experiment (FBW) were individually recorded. The average daily gain (ADG) during the fattening period was calculated. Backfat thickness (BF) and depth of the *longissimus dorsal* (LD) muscle between the third and fourth last rib were measured with an ultrasound device (AgroScan AL with a linear probe ALAL350) according to the methods described by Youssao *et al.* (2002). Lean meat percentage (LM) was estimated from the BF and LD using the regression equation recommended by the Ministère des classes moyennes et de l'agriculture de Belgique (1999).

At birth, the piglets were tattooed individually on the ear, and their tails were docked. The tail tissue samples were collected and stored at -20°C in a centrifuge tube (1.5mL) for DNA extraction. The DNA extraction and polymorphism characterization of MC4R and PIT1 were performed at the Center for Gene Technology, Dabaco Nucleus Breeding Pig Genomic DNA was Company, Vietnam. extracted by a G-spin<sup>™</sup> Total DNA Extraction (INTRON Biotechnology). Kit The concentration and purity of the DNA were checked on 1% agarose gel and measured for their ODA260/A280 ratio, respectively. The DNA was diluted to a concentration of 50 ng/µL. To amplify the fragments of the MC4R and PIT1 genes, primers according to Kim et al. (2000) and Stančeková et al. (1999) were used, respectively.

PCR reactions were carried out in a total volume of  $25\mu$ L containing 50ng of genomic DNA, 1.5 mM MgCl2, 0.2 mM dNTPs, 0.5  $\mu$ M primers, 2U of Taq DNA polymerase, and PCR buffer. Conditions of the *MC4R* amplifications were 94°C for 2min, followed by 35 cycles of 94°C, 20s; 56.5°C, 10s; and 72°C, 20s; and ending with a final step of 72°C for 5min. The conditions for *PIT1* were 94°C for 3min, followed by 30 cycles of 94°C, 20s; 54.5°C, 20s; 72°C, 1min and 50s; and ending with a final step of 72°C for 5min.

Genotypes of the genes were determined by the PCR-RFLP method. The PCR products were digested with 5U of *Taq*I (for *MC4R*) and *Rsa*I (for *PIT1*), and then, the fragments were separated on a 2.5% agarose gel to allow 226bp fragments to be observed for the AA genotype; 226bp, 156bp, and 70bp fragments for the AG genotype; and 150bp and 70bp for the GG genotype for *MC4R*; and 774bp, 710bp, 103bp, and 108bp for the AA genotype; 774bp, 710bp, 388bp, 322bp, 103bp, and 108bp for the AB genotype; and 774bp, 388bp, 322bp, 103bp, and 108bp for the BB genotype for *PIT1*.

Hardy-Weinberg equilibrium was performed using the Chi-square test. The effects of the MC4R and PIT1 genotypes on the production traits were evaluated with the general linear model (GLM) procedure of SAS version 9.0. The statistical values presented in the tables are sample size (n), least-squares mean (LSM), and standard error (SE). Pairwise comparisons between LSM were performed by Tukey's test. The statistical model was  $Y_{ijk} = \mu + G_i + S_j + G_i^*$  $S_j + \varepsilon_{ijk}$ , where  $Y_{ijk} =$  observed values,  $\mu =$  overall mean,  $G_i$  = genotype effects of *MC4R* or *PIT1*,  $S_i$ = effect of sex,  $G_i * S_j$  = interaction between genotype, and sex,  $e_{ijk}$  = the residual error. Additive and dominance effects were estimated using the GLM procedure of SAS, where the additive effects were estimated as 0.5, 0, and -0.5 for homozygous dominant, heterozygous, and homozygous recessive of each gene, respectively (AA, AG, and GG for MC4R; AA, AB, and BB for *PIT1*).

#### Results

#### Polymorphisms of MC4R and PIT1

Three different genotypes (AA, AG, and GG) were generated after cutting the PCR

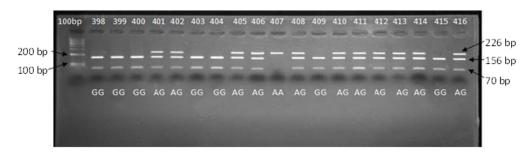
products of the MC4R gene with the TaqI enzyme. AA had a single fragment of 226bp; AG had three fragments (226, 156, and 70bp); and GG had two fragments (156 and 70bp) (**Figure 1**).

The genotypes AA, AB, and BB were produced when the PCR products of the *PIT1* gene were cut with the *Rsa*I enzyme. AA presented four bands (774, 710, 103, and 108bp); AB had six bands (774, 710, 388, 322, 103, and 108bp); and BB had five bands (774, 388, 322, 103, and 108bp) (**Figure 2**).

For *MC4R*, the allele frequencies were 0.43 for allele A and 0.57 for allele G (**Table 1**). This locus was in Hardy-Weinberg equilibrium (P = 0.375). For *PIT1*, alleles A and B appeared with the frequencies of 0.46 and 0.54, respectively (**Table 1**). The genotype frequency distribution of *PIT1* was not in Hardy-Weinberg equilibrium (P < 0.001).

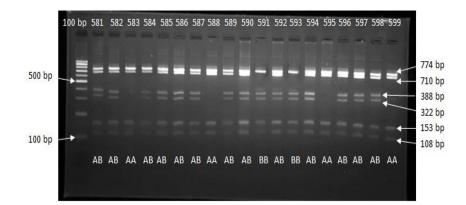
## Effects of the MC4R and PIT1 genotypes on growth and carcass traits

For *MC4R*, the analysis showed that this locus was associated with the growth traits of Duroc pigs (**Table 2**). Pigs with the AA genotype had higher FBW, ADG, and LD values than pigs with the GG genotype (P < 0.05), whereas pigs with the GG genotype had higher LM than those with the AA genotype (P < 0.05). Significant additive effects of 0.836kg, 3.36kg, and 41.5g on the IBW, FBW, and ADG, respectively, were detected (P < 0.001) in Duroc pigs in this study. The dominance effects were significant for the ADG, LD, and LM (P < 0.05).



#### MC4R gene (A)

Figure 1. PCR fragments of the MC4R gene digested by Taql on 2.5% agarose gel



#### PIT1 gene (B)

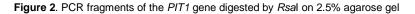


Table 1. Genotype and allele frequencies of MC4R and PIT1 in Duroc pigs

Genes		n	Observed frequency	Expected frequency	P (Hardy-Weinberg
MC4R					0.375
Genotype	AA	408	0.188	0.181	
	AG	1029	0.474	0.489	
	GG	733	0.338	0.330	
Allele	А		0.430		
	G		0.570		
PIT1					<0.001
Genotype	AA	435	0.245	0.211	
	AB	760	0.428	0.497	
	BB	580	0.327	0.293	
Allele	А		0.460		
	В		0.540		

<b>Table 2.</b> Additive and dominance effects of <i>MC4R</i>	polymorphi	sms on production a	nd carcass traits in Duroc pigs

		MC4R genotype										Genetic effect			
Traits	AA		AG			GG			Additive		Dominance				
	n	LSM	SE	n	LSM	SE	n	LSM	SE	LSM	SE	LSM	SE		
IBW	408	33.49	0.47	1029	33.29	0.33	733	31.50	0.37	0.84**	0.25	0.70	0.36		
FBW	400	99.84ª	0.54	1004	96.10 <sup>b</sup>	0.38	722	92.65°	0.42	3.36***	0.29	-0.20	0.41		
ADG	399	872.73ª	6.68	1001	825.53 <sup>b</sup>	4.68	721	788.77 <sup>c</sup>	5.18	41.47***	3.55	-10.33 <sup>*</sup>	5.06		
BF	80	11.96	0.34	229	11.95	0.21	170	11.08	0.25	0.34	0.17	0.26	0.24		
LD	80	63.07ª	0.77	229	60.83 <sup>b</sup>	0.47	170	61.34 <sup>ab</sup>	0.58	0.60	0.40	-1.26 <sup>*</sup>	0.56		
LM	80	61.68 <sup>ab</sup>	0.36	229	61.18 <sup>b</sup>	0.22	170	62.21ª	0.27	-0.22	0.18	-0.56*	0.26		

Note: LSM in each row with different superscripts are significantly different (P < 0.05); \*: P < 0.05; \*\*: P < 0.01, \*\*\*: P < 0.001. IBW: initial body weight (kg); FBW: final body weight (kg); ADG: average daily gain (g); BF: backfat thickness (mm); LD: depth of longissimus dorsal (mm); LM: lean meat percentage (%).

For the *RsaI* locus of *PIT1*, there was an association between the gene polymorphisms

and FBW and ADG (P < 0.05). The pigs with genotype AA had higher FBW and ADG values

than pigs carrying the genotype BB (**Table 3**). In addition, significant additive effects of 1.53kg on FBW and 22.4g on ADG were found (P < 0.001). However, no significant dominance effects were detected for all the studied traits (P > 0.05) except for IBW (P < 0.05).

#### Discussion

For *MC4R*, the allele frequency distribution in the population in this study was similar to the previous results of Thuy et al. (2019) who reported that the frequencies of A and G were 0.414 and 0.586, respectively, in Duroc pigs. However, previous studies have reported different A and G allele frequency distributions in Duroc pig populations. The study of Hong et al. (2015) showed that the frequency of allele G (0.1) was lower than that of allele A (0.9) in a Duroc pig population raised in Korea. The allele A frequency (0.754) was also predominantly higher than that of allele G (0.246) in Italian Duroc pigs (Davoli et al., 2012). The work of Piórkowska et al. (2010) showed that the frequencies of genotype GG (0.103) and allele G (0.315) were lower than those of genotype AA (0.472) and allele A (0.685) for Duroc pig populations raised in Poland. In contrast, a lower frequency of the A allele (0.235) compared to the G allele (0.765) was found in Duroc × Landrace/ Large White crossbred pigs in Spain (Galve et al., 2012). In addition, the variation of the allele A frequency in the population also depended on the pig breed. Particularly, the allele A

frequencies in DIV2, Yorkshire, Landrace, Meishan, and Bamei pig breeds raised at the experimental farm of Huazhong Agricultural University, China were 0.873, 0.429, 0.508, 1,000, and 0.613, respectively (Chao et al., 2012). The frequency of allele A in a Duroc pig population raised in Denmark increased from 0.59 to 0.96 over the period of 1990-2002 (Bruun et al., 2006). The studies above show that allele A appears with different frequencies in different pig populations and under different selection conditions. This suggests that different pigs and selection targets alter the frequency of the occurrence of allele A in a population. The results of our study are consistent with the previous study of Thuy et al. (2019) who reported that Duroc pigs with the genotype AA had a higher ADG (853.30g) as compared to pigs with the genotype GG (790.40g). Kim et al. (2000) indicated that MC4R polymorphisms were not associated with BF, but were statistically significant for the LM and ADG for Duroc pigs. At present, the TaqI locus of the MC4R gene has been applied to the Danish breeding program to improve the ADG for four breeds of pigs, namely Hamshire, Duroc, Landrace, and Yorkshire (Bruun et al., 2006).

For *PIT1*, the allele A frequency (0.247) was lower than that of allele B (0.753) for a Pietrain pig population, however, the frequencies of allele A for Landrace (0.662) and Large White (0.835) were higher than that of B, respectively 0.338 and 0.165 (Piórkowska *et al.*, 2013). Similarly,

Table 3. Additive and dominance effects of PIT1 polymorphisms on production and carcass traits in Duroc pigs

	PIT1 genotype									Genetic effect			
Traits	Traits AA			AB			BB			Additive		Dominance	
	n	LSM	SE	n	LSM	SE	n	LSM	SE	LSM	SE	LSM	SE
IBW	435	31.58	0.29	760	32.53	0.21	580	31.98	0.25	-0.24	0.14	0.52*	0.22
FBW	430	96.69 <sup>a</sup>	0.57	753	95.93ª	0.40	575	93.63 <sup>b</sup>	0.49	1.53***	0.28	0.58	0.43
ADG	430	835.26ª	6.72	752	817.03ª	4.81	575	796.18 <sup>b</sup>	5.80	22.44***	3.33	-4.70	5.07
BF	46	11.31	1.34	118	12.47	0.48	70	11.43	0.68	0.35	0.25	0.32	0.35
LD	46	59.09	2.64	118	60.75	0.95	70	59.72	1.34	1.08*	0.49	0.39	0.69
LM	46	61.46	1.45	118	60.61	0.53	70	61.47	0.74	-0.13	0.27	-0.25	0.38

Note: LSM in each row with different superscripts are significant different (P <0.05); \*: P <0.05; \*: P <0.01, \*\*\*: P <0.001. IBW: initial body weight (kg); FBW: final body weight (kg); ADG: average daily gain (g); BF: backfat thickness (mm); LD: depth of longgissimus dorsal (mm); LM: lean meat percentage (%).

the allele A frequency in Landrace pigs (0.878) was higher than that of B (0.122) (Franco et al., 2005a; b). In contrast, the allele A frequency of the *PIT1* gene in a Pietrain pig population (0.393) was lower than that of allele B (0.607) (Brunsch et al., 2002). Yu et al. (1995) did not detect allele B in Meishan and Minzhu pig breeds, however, alleles A and B appeared with the same frequency (0.5) in Duroc pigs. They also reported that in Hampshire pigs, the frequency of allele A (0.38) was lower than that of allele B (0.62), and in Landrace, allele A appeared with a higher frequency (0.88) than allele B (0.12). Thus, phenotypic selection may change the allelic frequency in a population. The results of the present study are inconsistent with previous studies on the relationship between PIT1 polymorphisms and growth traits. Final body weights were not significantly different between pigs with AA (92.60kg) and BB (89.23kg) genotypes in Landrace pigs (Franco et al., 2005a). Another study by Franco et al. (2005b) found Landrace pigs carrying the genotype AA had no differences in their ADG (868g) compared to pigs with the genotype BB (873g). Piórkowska et al. (2010) showed that PIT1 gene polymorphisms did not affect the BF and LD but affected the LM of Polish Large White pigs. Pigs with the PIT1 genotype AA had a higher LM (59.30%) than pigs with the genotype BB (58.50%). Piórkowska et al. (2013) also indicated that no significant additive or dominance effects of PIT1 gene polymorphisms on the BF (-0.003 and 0.06) or LM (-0.25 and -0.29) were found (*P* >0.05).

#### Conclusions

There were associations between *MC4R* and *PIT1* gene polymorphisms and the FBW and ADG. The *MC4R* genotype AA and the *PIT1* genotype AA Duroc pigs had greater FBW and ADG values. In addition, significant additive genetic effects on FBW and ADG were found in both genes. The obtained results suggest the selection of *MC4R* and *PIT1* genotype AA pigs could improve the FBW and ADG traits.

#### Acknowledgments

This work was supported financially by the pilot production project under the Hi-tech Agricultural Development Program (Decision No. 2444/QD-BNN-KHCN of the Ministry of Agriculture and Rural Development, Vietnam).

#### References

- Bo H. X., Trang L. T., Hung N. V., Manh T. X. & Luc D. D. (2019a). Association between polymorphisms of *MC4R* and *PIT1* genes with sperm quality traits of Duroc. Proceedings of National Conference on Animal and Veterinary Science, Ho Chi Minh city, Vietnam: 74-79.
- Bo H. X., Trang L. T., Hung N. V., Manh T. X., Canh N. X. & Luc D. D. (2019b). Polymorphisms of *MC4R* and *PIT1* genes in Duroc pig populations. Journal of Animal Husbandry and Technics. 243: 2-6.
- Brunsch C., Sternstein I., Reinecke P. & Bieniek J. (2002). Analysis of associations of *PIT1* genotypes with growth, meat quality, and carcass composition traits in pigs. Journal of Applied Genetics. 43(1): 85-92.
- Bruun C., Jørgensen C. B., Nielsen V. H., Andersson L. & Fredholm M. (2006). Evaluation of the porcine melanocortin 4 receptor (*MC4R*) gene as a positional candidate for a fatness QTL in a cross between Landrace and Hampshire. Animal Genetics. 37(4): 359-362.
- Chao Z., Wang F., Deng C.-Y., Wei L.-M., Sun R.-P., Liu H.-L., Liu Q.-W. & Zheng X.-L. (2012). Distribution and linkage disequilibrium analysis of polymorphisms of *MC4R*, LEP, H-FABP genes in the different populations of pigs, associated with economic traits in DIV 2 line. Molecular Biology Reports. 39(5): 6329-6335.
- Dung C. A., Thao L. T. T., Anh B. P. N., Anh H. Q., Thanh N. D. & Minh H. N. (2014). Analysis of *PIT1* polymorphism in pigs and effect on growth performance, meat quality. Retrieved from http://iasvn.org/upload/files/P2N0Y7Z4QA20-7-Gen%20PIT-1%20tren%20Heo-ok.pdf on November 30, 2018.
- Culbertson M., Mabry J., Misztal I., Gengler N., Bertrand J. & Varona L. (1998). Estimation of dominance variance in purebred Yorkshire swine. Journal of Animal Science. 76(2): 448-451.
- Davoli R., Braglia S., Valastro V., Annarratone C., Comella M., Zambonelli P., Nisi I., Gallo M., Buttazzoni L. & Russo V. (2012). Analysis of *MC4R* polymorphism in Italian Large White and Italian Duroc pigs: association with carcass traits. Meat Science. 90(4): 887-892.
- Dvořáková V., Stupka R., Šprysl M., Čítek J., Okrouhlá M., Kluzáková E. & Kratochvílová H. (2011). Effect of the missense mutation Asp298Asn in *MC4R* on growth and fatness traits in commercial pig crosses in the

Czech Republic. Czech Journal of Animal Science. 56: 176-180.

- Franco M. M., Antunes R. C., Oliveira K. M. d., Pereira C. D., Biase F. H., Nunes F. d. M. F. & Goulart L. R. (2005a). Association of *PIT1* gene polymorphism with growth hormone mRNA levels in pig pituitary glands. Genetics and Molecular Biology. 28(1): 16-21.
- Franco M. M., Antunes R. C., Silva H. D. & Goulart L. R. (2005b). Association of *PIT1*, GH, and GHRH polymorphisms with performance and carcass traits in Landrace pigs. Journal of Applied Genetics. 46(2): 195-200.
- Galve A., Burgos C., Silió L., Varona L., Rodríguez C., Ovilo C. & López-Buesa P. (2012). The effects of leptin receptor (LEPR) and melanocortin-4 receptor (*MC4R*) polymorphisms on fat content, fat distribution and fat composition in a Duroc× Landrace/Large White cross. Livestock Science. 145(1-3): 145-152.
- Hong J., Kim D., Cho K., Sa S., Choi S., Kim Y., Park J., Schmidt G. S., Davis M. E. & Chung H. (2015). Effects of genetic variants for the swine FABP3, HMGA1, *MC4R*, IGF2, and FABP4 genes on fatty acid composition. Meat Science. 110: 46-51.
- Houston R., Cameron N. & Rance K. (2004). A melanocortin-4 receptor (*MC4R*) polymorphism is associated with performance traits in divergently selected Large White pig populations. Animal Genetics. 35(5): 386-390.
- Kim G.-W., Yoo J.-Y. & Kim H.-Y. (2014). Association of the genotype of POU1F1 intron 1 with carcass characteristics in crossbred pigs. Journal of Animal Science and Technology. 56(1): 25.
- Kim K. S., Larsen N., Short T., Plastow G. & Rothschild M. F. (2000). A missense variant of the porcine melanocortin-4 receptor (*MC4R*) gene is associated with fatness, growth, and feed intake traits. Mammalian Genome. 11(2): 131-135.
- Ministère des classes moyennes et de l'agriculture de Belgique (1999). Arrêté ministériel relatif au classement des carcasses de porcs, 03 mai 1999. Retrieved from http://www.ejustice.just.fgov.be/doc/rech\_f.htm on May 12, 2020 (*in French*).

- Muñoz G., Alcázar E., Fernández A., Barragán C., Carrasco A., De Pedro E., Silió L., Sánchez J. & Rodríguez M. C. (2011). Effects of porcine *MC4R* and LEPR polymorphisms, gender and Duroc sire line on economic traits in Duroc× Iberian crossbred pigs. Meat Science. 88(1): 169-173.
- Noi N. V., Phung T. V. & Hoan T. X. (2010). Analysis of the *MC4R* andGHRH genes polymorphism of Thai wild boar and crossbred Thai wild boar and Pac Nam local sows. Journal of Animal Husbandry and Technics. 25: 71-76.
- Piórkowska K., Ropka-Molik K., Oczkowicz M., Różycki M. & Żukowski K. (2013). Association study of *PIT1* and GHRH SNPs with economically important traits in pigs of three breeds reared in Poland. Animal Science Papers and Reports. 31(4): 303-314.
- Piórkowska K., Tyra M., Rogoz M., Ropka-Molik K., Oczkowicz M. & Różycki M. (2010). Association of the melanocortin-4 receptor (*MC4R*) with feed intake, growth, fatness and carcass composition in pigs raised in Poland. Meat Science. 85(2): 297-301.
- Stančeková K., Vašíček D., Peškovičová D., Bulla J. & Kubek A. (1999). Effect of genetic variability of the porcine pituitary-specific transcription factor (PIT-1) on carcas traits in pigs. Animal Genetics. 30(4): 313-315.
- Tempfli K., Soimon Z., Kovács B., Posgay M. & Bali P. Á. (2015). PRLR, MC4R and LEP polymorphisms, and ADIPOQ, A-FABP and LEP expression in crossbred Mangalica pigs. The Journal of Animal and Plant Sciences. 25(6): 1746-1752.
- Thuy H. T., Nhan G. T. T. N., Mai P. T. P., Thuy T. T. T., Nam L. Q., Thuy D. P., Hung N. V., Manh T. X., Soan D. V. & Lan P. D. (2019). Associations of some candidate gene polymorphisms with growth traits in Duroc pigs. Livestock Research for Rural Development. 31(10): Article #158.
- Youssao A. K. I., Verleyen V. & Leroy P. L. (2002). Prediction of carcass lean content by real-time ultrasound in Pietrain and negative-stress Pietrain. Journal Animal Science. 75: 25-32.
- Yu T.-P., Tuggle C. K., Schmitz C. & Rothschild M. F. (1995). Association of *PIT1* polymorphisms with growth and carcass traits in pigs. Journal of Animal Science. 73(5): 1282-1288.